

Broadband CATV Single Ended 3-Way Active Splitter 50 - 1100 MHz

Rev. V1

Features

- 3-Way Splitter
- Single Ended Input and Outputs
- 3.0 dB Gain
- +15 dBmV / Channel Input
- 4.5 dB Noise Figure
- Lead-Free 2 mm 8-Lead PDFN Package
- Halogen-Free "Green" Mold Compound
- RoHS* Compliant and 260°C Reflow Compatible

Description

The MAAM-009451 CATV 3-way active splitter is a GaAs MMIC which exhibits low noise figure and distortion in a lead-free 2 mm 8-lead PDFN plastic package. The design features 75 Ω inputs and outputs.

The MAAM-009451 is ideally suited for multi-tuner set top boxes, home gateways, and other broadband internet based applications.

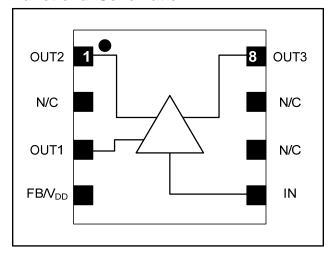
The MAAM-009451 is fabricated using M/A-COM Technology Solutions' pHEMT process to realize low noise and low distortion. The process features full passivation for robust performance and reliability.

Ordering Information 1,2

Part Number	Package
MAAM-009451-TR1000	1000 piece reel
MAAM-009451-TR3000	3000 piece reel
MAAM-009451-001SMB	Sample Test Board

- 1. Reference Application Note M513 for reel size information.
- All sample boards include 5 loose parts.

Functional Schematic



Pin Configuration

Pin No.	Pin Name	Description	
1	Out2	RF Output 2	
2	N/C	No Connection	
3	Out1	RF Output 1	
4	FB/V _{DD}	Feedback/Bias	
5	IN	RF Input	
6	N/C	No Connection	
7	N/C	No Connection	
8	Out3	RF Output 3	
9	Paddle ³	RF and DC Ground	

3. The exposed pad centered on the package bottom must be connected to RF and DC ground.

ADVANCED: Data Sheets contain information regarding a product M/A-COM Technology Solutions is considering for development. Performance is based on target specifications, simulated results, and/or prototype measurements. Commitment to develop is not guaranteed. PRELIMINARY: Data Sheets contain information regarding a product M/A-COM Technology Solutions has under development. Performance is based on engineering tests. Specifications are typical. Mechanical Outline has been fixed. Engineering samples and/or test data may be available. Commitment to produce in volume is not guaranteed

North America Tel: 800.366.2266 • Europe Tel: +353.21.244.6400

• India Tel: +91.80.43537383

• China Tel: +86.21.2407.1588

Visit www.macomtech.com for additional data sheets and product information. M/A-COM Technology Solutions Inc. and its affiliates reserve the right to make

changes to the product(s) or information contained herein withOut notice.

^{*} Restrictions on Hazardous Substances, European Union Directive 2002/95/EC.



Broadband CATV Single Ended 3-Way Active Splitter 50 - 1100 MHz

Rev. V1

Electrical Specifications: Freq = 1000 MHz, $T_A = 25$ °C, $V_{DD} = +3.3$ Volts, $Z_0 = 75 \Omega$

Parameter	Test Conditions	Units	Min.	Тур.	Max.
Gain	In to Out1, In to Out2, In to Out3	dB	2.0	3.0	4.2
Gain Flatness	In to Out1, In to Out2, In to Out3	dB	-	1.0	-
Noise Figure	In to Out1, In to Out2, In to Out3	dB	-	4.5	-
Input Return Loss	In	dB	-	15	-
Output Return Loss	Out1, Out2, Out3	dB	-	8	-
Output P1dB	In to Out1, In to Out2, In to Out3	dBm	-	4	-
Output IP3	500 MHz, 2-tone, 6 MHz spacing, -15 dBm Pout	dBm	-	25	-
Output IP2	500 MHz, 2-tone, 6 MHz spacing, -15 dBm Pout	dBm	-	40	-
Composite Triple Beat, CTB	132 Channels, +15 dBmV/Channel at the input	dBc	-	-67	-
Composite Second Order, CSO	132 Channels, +15 dBmV/Channel at the input	dBc	-	-55	-
Reverse Isolation	Out1 to In, Out2 to In, Out3 to In	dB	-	29	-
Output to Output Isolation	Out1 to Out2 or Out3; Out2 to Out3	dB	-	22	-
I _{DD}	V _{DD} = +3.3 Volts	mA		90	110

Absolute Maximum Ratings 4,5,6

Parameter	Absolute Maximum
RF Input Power	12 dBm
Voltage	10.0 volts
Operating Temperature	-20°C to +85°C
Junction Temperature ⁷	+150°C
Storage Temperature	-65°C to +150°C

- 4. Exceeding any one or combination of these limits may cause permanent damage to this device.
- 5. M/A-COM Technology Solutions does not recommend sustained operation near these survivability limits.
- 6. These operating conditions will ensure MTTF > 1×10^6 hours.
- 7. Junction Temperature $(T_J) = T_C + \Theta jc * (V * I)$ Typical thermal resistance (Θjc) = 101° C/W.
 - a) For $T_C = 25^{\circ}C$,

T_J = 62°C @ 3.3 V, 110 mA

b) For $T_C = 85^{\circ}C$,

 $T_J = 120 \, ^{\circ}\text{C} \, @ 3.3 \, \text{V}, \, 105 \, \text{mA}$

Handling Procedures

Please observe the following precautions to avoid damage:

Static Sensitivity

Gallium Arsenide Integrated Circuits are sensitive to electrostatic discharge (ESD) and can be damaged by static electricity. Proper ESD control techniques should be used when handling these devices.

An external protection circuit using an inexpensive anti-parallel diode pair can be used to protect the IC.

Please reference application note AN3028 on http://www.macomtech.com for further detail.

[•] India Tel: +91.80.43537383

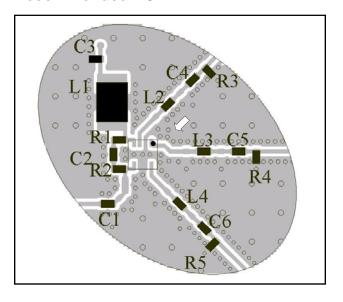
[·] China Tel: +86.21.2407.1588



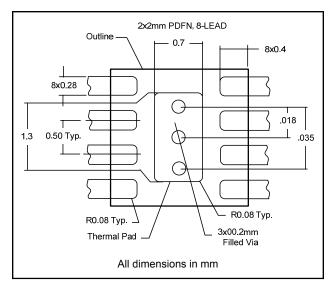
Broadband CATV Single Ended 3-Way Active Splitter 50 - 1100 MHz

Rev. V1

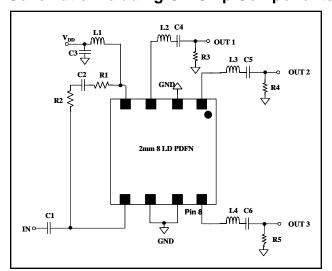
Recommended PCB



PCB Land Pattern



Schematic Including Off-Chip Components⁸



8. The exposed pad centered on the package bottom must be connected to ground for RF, DC and thermal considerations.

Off-Chip Component Values

Component	Value	Package
C1 - C6	0.01 μF	0402
L1 ⁹	1 μH	1210
L2-L4	10 nH	0402
R1, R2	240 Ω	0402
R3 - R5	560 Ω	0402

9. L1 supplied from EPCOS, part number B82422A1102K100

• India Tel: +91.80.43537383

Visit www.macomtech.com for additional data sheets and product information.

[•] China Tel: +86.21.2407.1588

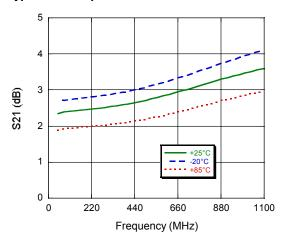


Broadband CATV Single Ended 3-Way Active Splitter 50 - 1100 MHz

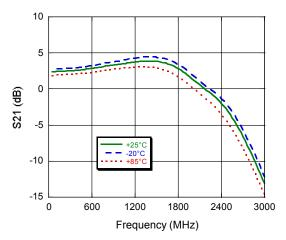
Rev. V1

Typical Performance Curves

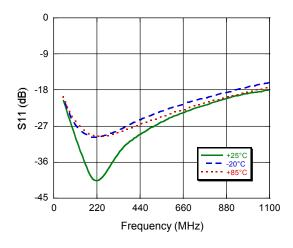
Gain to 1100 MHz Typical All Outputs



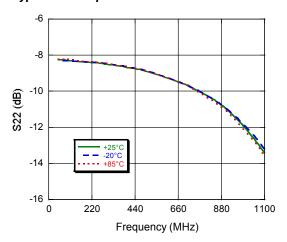
Gain to 3000 MHz **Typical All Outputs**



Input Return Loss



Output Return Loss Typical All Outputs



• China Tel: +86.21.2407.1588

• India Tel: +91.80.43537383

Visit www.macomtech.com for additional data sheets and product information.

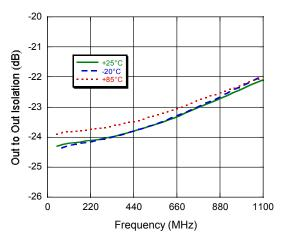


Broadband CATV Single Ended 3-Way Active Splitter 50 - 1100 MHz

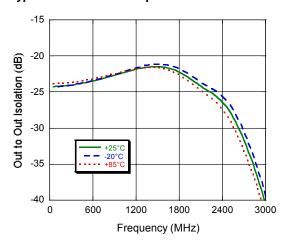
Rev. V1

Typical Performance Curves

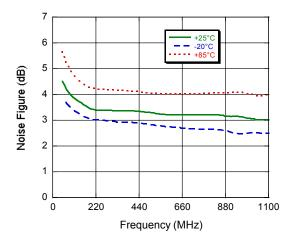
OUT-OUT Isolation to 1100 MHz Typical Between All Outputs



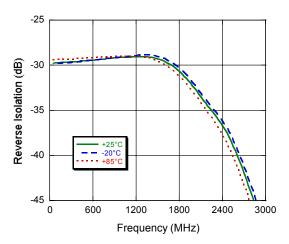
OUT-OUT Isolation to 3000 MHz Typical Between All Outputs



Noise Figure Typical All Outputs



Reverse Isolation to 3000 MHz Typical From All Outputs to Input



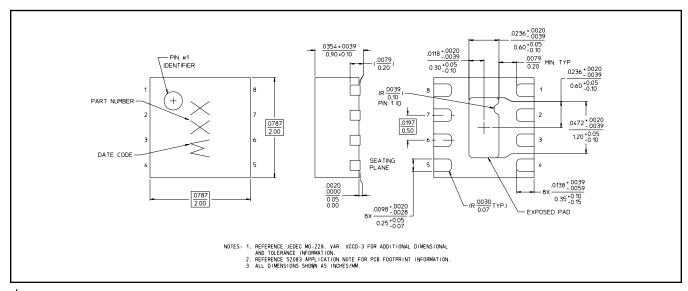
- China Tel: +86.21.2407.1588
- India Tel: +91.80.43537383



Broadband CATV Single Ended 3-Way Active Splitter 50 - 1100 MHz

Rev. V1

Lead-Free 2 mm 8-Lead PDFN[†]



Reference Application Note S2083 for lead-free solder reflow recommendations. Meets JEDEC moisture sensitivity level 1 requirements. Plating is 100% matte tin over copper.

• India Tel: +91.80.43537383

• China Tel: +86.21.2407.1588

Visit www.macomtech.com for additional data sheets and product information.