

Push Pull CATV Amplifier 50 - 1000 MHz

Rev. V1

Features

- Low Distortion
- · Low Noise Figure
- Push Pull Design
- Single Positive Supply
- Lead-Free 4 mm 20-Lead PQFN package
- Halogen-Free "Green" Mold Compound
- RoHS* Compliant and 260°C Reflow Compatible

Description

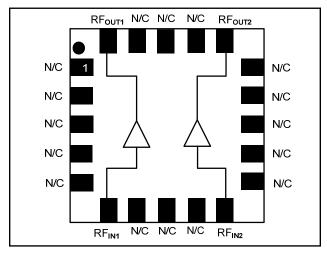
M/A-COM's MAAMSS0044 is a GaAs PHEMT MMIC amplifier in a lead-free 4 mm 20-lead PQFN package. The MMIC design is configured as a pair of cascode PHEMT amplifiers for broadband performance. It is designed for integration in a 75 Ω push-pull, low distortion, amplifier circuit. The device is ideally suited for use in CATV, FTTX, DBS, and HDTV applications where low noise figure and low distortion are required.

Ordering Information 1,2

Part Number	Package	
MAAMSS0044	Bulk Packaging	
MAAMSS0044TR	1000 Piece Reel	
MAAMSS0044TR-3000	3000 Piece Reel	
MAAMSS0044SMB	Sample Board 50 - 1000 MHZ Tuning	

- 1. Reference Application Note M513 for reel size information.
- 2. All sample boards include 5 loose parts.

Functional Schematic



Pin Configuration ³

Pin No.	Pin Name	Description		
1	N/C ⁴	No Connection		
2	N/C	No Connection		
3	N/C	No Connection		
4	N/C	No Connection		
5	N/C	No Connection		
6	RF _{IN1}	RF Input 1		
7	N/C	No Connection		
8	N/C	No Connection		
9	N/C	No Connection		
10	RF _{IN2}	RF Input 2		
11	N/C	No Connection		
12	N/C	No Connection		
13	N/C	No Connection		
14	N/C	No Connection		
15	N/C	No Connection		
16	RF _{OUT2}	RF Output 2		
17	N/C	No Connection		
18	N/C	No Connection		
19	N/C	No Connection		
20	RF _{OUT1}	RF Output 1		

- The exposed pad centered on the package bottom must be connected to RF and DC ground.
- It is recommended, but not absolutely compulsory, that all No Connections (N/C) within the IC are connected to the ground on the printed circuit board.

ADVANCED: Data Sheets contain information regarding a product M/A-COM Technology Solutions is considering for development. Performance is based on target specifications, simulated results, and/or prototype measurements. Commitment to develop is not guaranteed.

PRELIMINARY: Data Sheets contain information regarding a product M/A-COM Technology Solutions has under development. Performance is based on engineering tests. Specifications are typical. Mechanical outline has been fixed. Engineering samples and/or test data may be available. Commitment to produce in volume is not guaranteed.

- North America Tel: 800.366.2266 / Fax: 978.366.2266
- Europe Tel: 44.1908.574.200 / Fax: 44.1908.574.300
- Asia/Pacific Tel: 81.44.844.8296 / Fax: 81.44.844.8298
 Visit www.macomtech.com for additional data sheets and product information.

^{*} Restrictions on Hazardous Substances, European Union Directive 2002/95/EC.



Push Pull CATV Amplifier 50 - 1000 MHz

Rev. V1

Electrical Specifications: T_A = 25°C, Freq: 50 - 1000 MHz, V_{DD} = +5 Volts, Z_0 = 75 Ω , Test Circuit with M/A-COM Balun MABACT0069

Parameter	Test Conditions	Units	Min.	Тур.	Max.
Gain	_	dB	11	12.5	13.5
Gain Flatness	_	dB	_	0.8	1.3
Noise Figure	_	dB	_	3.7	5
Input Return Loss	_	dB	_	15	_
Output Return Loss	_	dB	_	15	_
Output IP2	400 MHz, +4 dBm output	dBm	_	75	_
Output IP3	Two tones at 397 & 403 MHz, +8 dBm output/tone	dBm	_	42	_
Composite Triple Beat, CTB	79 Channels, +34 dBmV / Channel at the output 77 Channels, +39 dBmV / Channel at the output	dBc dBc	_	-75 -65	-70 —
Composite Second Order, CSO	79 Channels, +34 dBmV / Channel at the output 77 Channels, +39 dBmV / Channel at the output	dBc dBc	_	-85 -75	-80 —
Cross modulation	79 Channels, +34 dBmV / Channel at the output 77 Channels, +39 dBmV / Channel at the output	dBc dBc	_	-75 -65	_
P1dB	400 MHz	dBm		24	
I _{DD}	+5 Volts	mA	_	225	280

Absolute Maximum Ratings 5,6,7

Parameter	Absolute Maximum
Input Power	+20 dBm
Operating Voltage	+10 volts
Operating Temperature	-40°C to +85°C
Junction Temperature ⁸	150°C
Storage Temperature	-65°C to +150°C

- 5. Exceeding any one or combination of these limits may cause permanent damage to this device.
- M/A-COM does not recommend sustained operation near these survivability limits.
- 7. These operating conditions will ensure MTTF > 1×10^6 hours.
- 8. Junction Temperature (T_J) = T_C + Θ jc * ((V * I) (P_{OUT} P_{IN})) Typical thermal resistance (Θ jc) = 39° C/W.

a) For $T_C = 25^{\circ}C$,

 $T_J = 69 \,^{\circ}\text{C} \, @ \, 5 \, \text{V}, \, 225 \, \text{mA}$

b) For $T_C = 85^{\circ}C$,

 T_J = 129 °C @ 5 V, 225 mA

Handling Procedures

Please observe the following precautions to avoid damage:

Static Sensitivity

Gallium Arsenide Integrated Circuits are sensitive to electrostatic discharge (ESD) and can be damaged by static electricity. Proper ESD control techniques should be used when handling these devices.

ADVANCED: Data Sheets contain information regarding a product M/A-COM Technology Solutions is considering for development. Performance is based on target specifications, simulated results, and/or prototype measurements. Commitment to develop is not guaranteed.

PRELIMINARY: Data Sheets contain information regarding a product M/A-COM Technology Solutions has under development. Performance is based on engineering tests. Specifications are

typical. Mechanical outline has been fixed. Engineering samples and/or test data may be available. Commitment to produce in volume is not guaranteed.

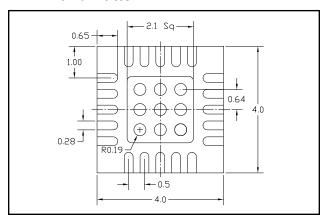
- North America Tel: 800.366.2266 / Fax: 978.366.2266
- Europe Tel: 44.1908.574.200 / Fax: 44.1908.574.300
- Asia/Pacific Tel: 81.44.844.8296 / Fax: 81.44.844.8298
 Visit www.macomtech.com for additional data sheets and product information.



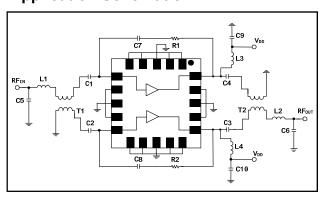
Push Pull CATV Amplifier 50 - 1000 MHz

Rev. V1

PCB Land Pattern



Application Schematic

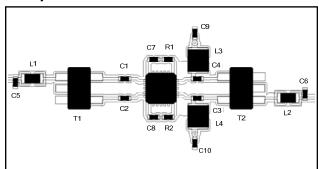


Parts List9

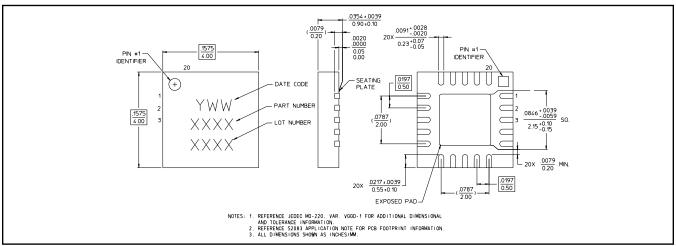
Component	Value	Package
C1 - C4	0.01 μF	0402
C5	0.8 pF	0402
C6	1 pF	0402
C7 - C10	0.01 μF	0402
L1	5.6 nH	0402
L2	6.8 nH	0402
L3, L4	470 nH	1008
R1, R2	300 Ω	0402

The 1:1 Baluns, T1 &T2 are M/A-COM part number MABACT0069

Sample Board



Lead Free 4 mm 20-lead PQFN[†]



- Reference Application Note M538 for lead-free solder reflow recommendations. Meets JEDEC moisture sensitivity level 1 requirements. Plating is 100% matte tin over copper.
- ADVANCED: Data Sheets contain information regarding a product M/A-COM Technology Solutions is considering for development. Performance is based on target specifications, simulated results, and/or prototype measurements. Commitment to develop is not guaranteed.

 PRELIMINARY: Data Sheets contain information regarding a product M/A-COM Technology Solutions has under development. Performance is based on engineering tests. Specifications are typical. Mechanical outline has been fixed. Engineering samples and/or test data may be available. Commitment to produce in volume is not guaranteed.
- North America Tel: 800.366.2266 / Fax: 978.366.2266
- Europe Tel: 44.1908.574.200 / Fax: 44.1908.574.300
- Asia/Pacific Tel: 81.44.844.8296 / Fax: 81.44.844.8298
 Visit www.macomtech.com for additional data sheets and product information.

M/A-COM Technology Solutions Inc. and its affiliates reserve the right to make changes to the product(s) or information contained herein without notice.

3

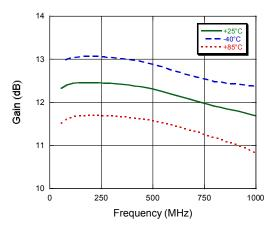


Push Pull CATV Amplifier 50 - 1000 MHz

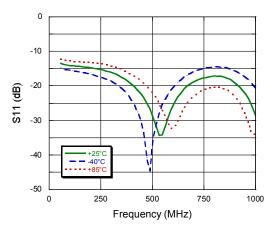
Rev. V1

Typical Performance Curves

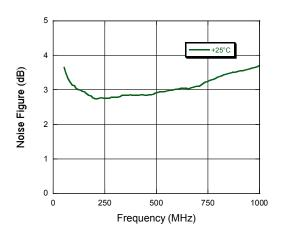
Gain vs. Frequency



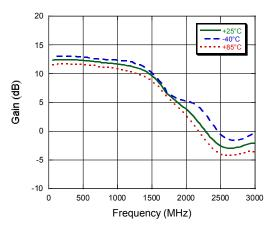
Input Return Loss vs. Frequency



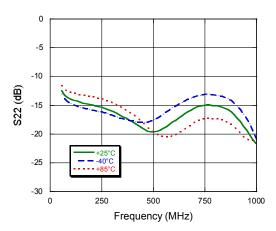
Noise Figure vs. Frequency



Gain vs. Frequency to 3 GHz



Output Return Loss vs. Frequency



- ADVANCED: Data Sheets contain information regarding a product M/A-COM Technology Solutions is considering for development. Performance is based on target specifications, simulated results, and/or prototype measurements. Commitment to develop is not guaranteed.

 PRELIMINARY: Data Sheets contain information regarding a product M/A-COM Technology
- PRELIMINARY: Data Sheets contain information regarding a product M/A-COM Technology Solutions has under development. Performance is based on engineering tests. Specifications are typical. Mechanical outline has been fixed. Engineering samples and/or test data may be available. Commitment to produce in volume is not guaranteed.
- North America Tel: 800.366.2266 / Fax: 978.366.2266
- Europe Tel: 44.1908.574.200 / Fax: 44.1908.574.300
- Asia/Pacific Tel: 81.44.844.8296 / Fax: 81.44.844.8298
 Visit www.macomtech.com for additional data sheets and product information.

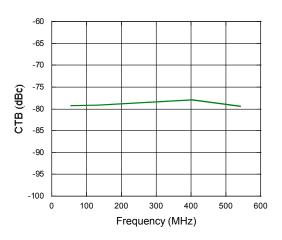


Push Pull CATV Amplifier 50 - 1000 MHz

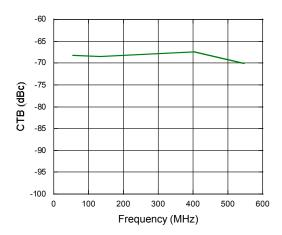
Rev. V1

Typical Performance Curves

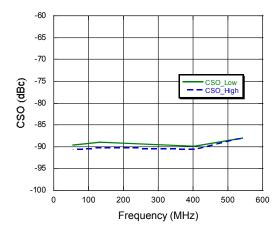
Composite Triple Beat, 79 Channels +34 dBm/channel Output



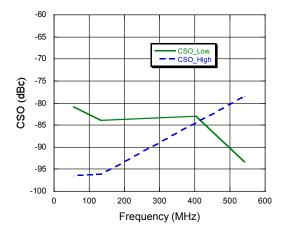
Composite Triple Beat, 77 Channels +39 dBm/channel Output



Composite Second Order Low and High, 79 Channels +34 dBm/channel Output



Composite Second Order Low and High, 77 Channels +39 dBm/channel Output



and/or prototype measurements. Commitment to develop is not guaranteed. **PRELIMINARY:** Data Sheets contain information regarding a product M/A-COM Technology

Solutions has under development. Performance is based on engineering tests. Specifications are
typical. Mechanical outline has been fixed. Engineering samples and/or test data may be available.

Commitment to produce in volume is not guaranteed.

- North America Tel: 800.366.2266 / Fax: 978.366.2266
- Europe Tel: 44.1908.574.200 / Fax: 44.1908.574.300
- Asia/Pacific Tel: 81.44.844.8296 / Fax: 81.44.844.8298
 Visit www.macomtech.com for additional data sheets and product information.