

Digital Attenuator, 5-Bit, 15.5 dB 500 - 2500 MHz

Rev. V2

Features

- 5 Bits, 0.5 dB Steps
- Excellent Accuracy
- Single Positive Control (+3 V to +5 V)
- Lead-Free MSOP-10 Package
- 100% Matte Tin Plating over Copper
- Halogen-Free "Green" Mold Compound
- RoHS* Compliant and 260°C Reflow Compatible

Description

M/A-COM's MAATSS0022 is a 0.5 dB step GaAs MMIC digital attenuator with 15.5 dB attenuation range in a lead-free MSOP-10 package. It requires external DC blocking capacitors on the RF ports, positive supply voltage and five individual bit control voltages.

The MAATSS0022 is particularly suited where high attenuation accuracy, low insertion loss and low intermodulation products are required. Typical applications include base stations, wireless data, and wireless local loop gain level control circuits.

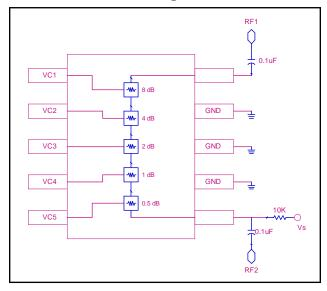
The MAATSS0022 is fabricated using M/A-COM's GaAs 1.0 micron process. The process features full chip passivation for increased performance and reliability.

Ordering Information ¹

Part Number	Package	
MAATSS0022	Bulk Packaging	
MAATSS0022TR-3000	3000 piece reel	
MAATSS0022SMB	Sample Test Board	

^{1.} Reference Application Note M513 for reel size information.

Recommended Configuration



Pin Configuration

Pin No.	Function	Pin No.	Function	
1	VC1	6	RF Port 2	
2	VC2	7	Ground	
3	VC3	8	Ground	
4	VC4	9	Ground	
5	VC5	10	RF Port 1	

Absolute Maximum Ratings ^{2,3}

Parameter	Absolute Maximum		
Input Power	+34 dBm		
Voltage	+7 V		
Operating Temperature	-40°C to +85°C		
Storage Temperature	-65°C to +125°C		

- Exceeding any one or combination of these limits may cause permanent damage to this device.
- M/A-COM does not recommend sustained operation near these survivability limits.

ADVANCED: Data Sheets contain information regarding a product M/A-COM Technology Solutions is considering for development. Performance is based on target specifications, simulated results, and/or prototype measurements. Commitment to develop is not guaranteed.

PRELIMINARY: Data Sheets contain information regarding a product M/A-COM Technology Solutions has under development. Performance is based on engineering tests. Specifications are typical. Mechanical outline has been fixed. Engineering samples and/or test data may be available.

- North America Tel: 800.366.2266 / Fax: 978.366.2266
- Europe Tel: 44.1908.574.200 / Fax: 44.1908.574.300
- Asia/Pacific Tel: 81.44.844.8296 / Fax: 81.44.844.8298
 Visit www.macomtech.com for additional data sheets and product information.

M/A-COM Technology Solutions Inc. and its affiliates reserve the right to make changes to the product(s) or information contained herein without notice.

^{*} Restrictions on Hazardous Substances, European Union Directive 2002/95/EC.



Digital Attenuator, 5-Bit, 15.5 dB 500 - 2500 MHz

Rev. V2

Electrical Specifications: $T_A = 25$ °C, $Z_0 = 50$ Ω , $V_S = +5$ V, $V_C = 0$ V / 5 V

Parameter	Conditions	Frequency	Units	Min.	Тур.	Max.
Insertion Loss (reference state)	_	0.5 - 0.8 GHz 0.8 - 1.8 GHz 1.8 - 2.2 GHz 2.1 GHz 2.2 - 2.5 GHz	dB dB dB dB dB	_ _ _ _	1.45 1.75 2.05 2.1 2.2	 2.5
VSWR	Any State	0.5 - 2.5 GHz	Ratio	_	1.6:1	_
Accuracy	Any State	0.5 - 0.8 GHz 0.8 - 1.8 GHz 1.8 - 2.2 GHz 2.1 GHz 2.2 - 2.5 GHz	dB dB dB dB dB	± (0.3 + ± (0.3 + ± (0.3 + 6	3% atten se 6% atten se % atten set	etting) Typical etting) Typical etting) Typical etting) Min / Max etting) Typical
Attenuation Range	_	0.5 - 2.5 GHz	dB	_	15.5	_
1 dB Compression Input Power	+3 V +5 V	0.5 - 2.5 GHz 0.5 - 2.5 GHz	dBm dBm	_	25 30	_
IP3	Two tones, Pin \leq +5 dBm / tone +3 V +5 V	0.5 - 2.5 GHz 0.5 - 2.5 GHz	dBm dBm	_	36 46	_
Trise, Tfall	10/90% or 90/10% RF	_	μS	_	2	_
Ton, Toff	50% CNTL to 90/10% RF	_	μS	_	2	_
Transients	In Band	_	mV	_	62	_
Supply Current	+3 V +5 V	_	μΑ μΑ	_	5 5	40 40
Total Control Current	Fotal Control Current +3 V +5 V		μA μA	_	_	100 100

Truth Table 4

Control Inputs					
VC5	VC4	VC3	VC2	VC1	Attenuation (dB)
1	1	1	1	1	Reference
0	1	1	1	1	0.5 dB
1	0	1	1	1	1 dB
1	1	0	1	1	2 dB
1	1	1	0	1	4 dB
1	1	1	1	0	8 dB
0	0	0	0	0	15.5 dB

^{4.} $0 = 0.0 \text{ V} \pm 0.2 \text{ V}$, $1 = \text{Vs} = 5.0 \text{ V} \pm 0.2 \text{ V}$.

M/A-COM Technology Solutions Inc. and its affiliates reserve the right to make changes to the product(s) or information contained herein without notice.

[•] North America Tel: 800.366.2266 / Fax: 978.366.2266

[•] Europe Tel: 44.1908.574.200 / Fax: 44.1908.574.300

Asia/Pacific Tel: 81.44.844.8296 / Fax: 81.44.844.8298
 Visit www.macomtech.com for additional data sheets and product information.

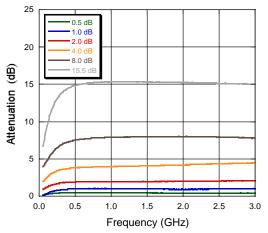


Digital Attenuator, 5-Bit, 15.5 dB 500 - 2500 MHz

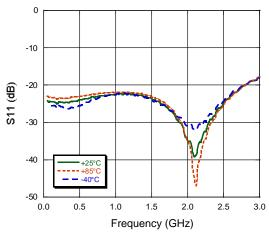
Rev. V2

Typical Performance Curves @ +5 V

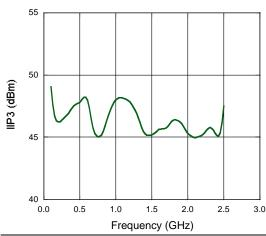
Attenuation, All Major States



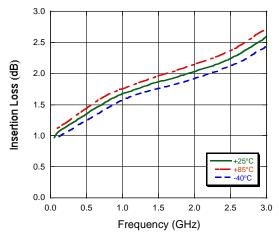
Input Return Loss at Insertion Loss State



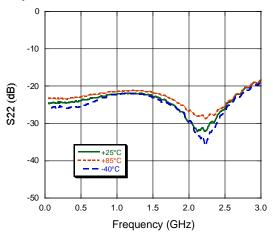
Input IP3 at Insertion Loss State



Insertion Loss



Output Return Loss at Insertion Loss State



- North America Tel: 800.366.2266 / Fax: 978.366.2266
- Europe Tel: 44.1908.574.200 / Fax: 44.1908.574.300
- Asia/Pacific Tel: 81.44.844.8296 / Fax: 81.44.844.8298
 Visit www.macomtech.com for additional data sheets and product information.

M/A-COM Technology Solutions Inc. and its affiliates reserve the right to make changes to the product(s) or information contained herein without notice.

3

ADVANCED: Data Sheets contain information regarding a product M/A-COM Technology Solutions is considering for development. Performance is based on target specifications, simulated results, and/or prototype measurements. Commitment to develop is not guaranteed.

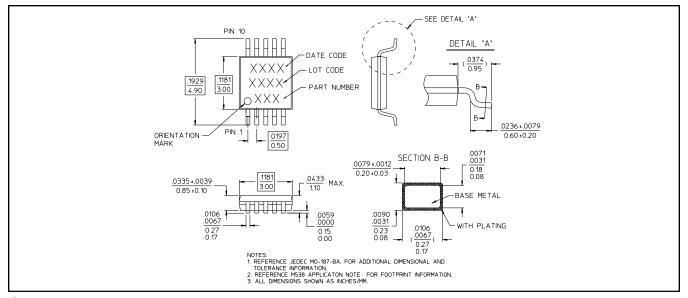
PRELIMINARY: Data Sheets contain information regarding a product M/A-COM Technology Solutions has under development. Performance is based on engineering tests. Specifications are typical. Mechanical outline has been fixed. Engineering samples and/or test data may be available. Commitment to produce in volume is not guaranteed.



Digital Attenuator, 5-Bit, 15.5 dB 500 - 2500 MHz

Rev. V2

Lead-Free MSOP-10[†]



Reference Application Note M538 for lead-free solder reflow recommendations.

Meets JEDEC moisture sensitivity level 1 requirements.

Handling Procedures

Please observe the following precautions to avoid damage:

Static Sensitivity

Gallium Arsenide Integrated Circuits are sensitive to electrostatic discharge (ESD) and can be damaged by static electricity. Proper ESD control techniques should be used when handling these devices.

Operating Instructions

The MAATSS0022 is designed to operate with 5 V logic levels. The difference between +3 V and +5 V operation is minimal for small signal performance. IIP3, however, is a strong function of voltage. +3 V is the minimum voltage at which the product will reliably operate.

The MAATSS0022 requires a parallel interface that allows the user to enter a 5 bit digital word. Each state increments the attenuation by 0.5 dB giving a total range of 15.5 dB.

The MAATSS0022 is not internally DC blocked. This means that the device requires DC blocking capacitors on the RF1 and RF2 ports. M/A-COM recommends 0.1 uF to allow for the entire frequency range to be utilized. Higher frequency applications can use smaller value capacitors as DC blocks.

For application information concerning this and other M/A-COM products, please visit our website at www.macom.com, where information including soldering profiles, reliability procedures, and Sparameter data can be found.

M/A-COM Technology Solutions Inc. and its affiliates reserve the right to make changes to the product(s) or information contained herein without notice.

ADVANCED: Data Sheets contain information regarding a product M/A-COM Technology Solutions is considering for development. Performance is based on target specifications, simulated results, and/or prototype measurements. Commitment to develop is not guaranteed.

PRELIMINARY: Data Sheets contain information regarding a product M/A-COM Technology

PRELIMINARY: Data Sheets contain information regarding a product M/A-COM Technology Solutions has under development. Performance is based on engineering tests. Specifications are typical. Mechanical outline has been fixed. Engineering samples and/or test data may be available. Commitment to produce in volume is not guaranteed.

North America Tel: 800.366.2266 / Fax: 978.366.2266

[•] Europe Tel: 44.1908.574.200 / Fax: 44.1908.574.300

Asia/Pacific Tel: 81.44.844.8296 / Fax: 81.44.844.8298
 Visit www.macomtech.com for additional data sheets and product information.