

CATV Diplex Filter 5 - 864 / 1128 - 1525 MHz

Rev. V2

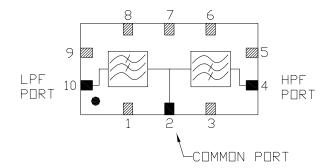
#### **Features**

- 75 Ohm
- SMT unit
- RoHS\* Compliant

### **Description**

 M/A-COM Technology Solutions MAFL-009217-CD0AC0 is a surface mount diplex filter unit designed for MoCA applications.

#### **Functional Schematic**



### **Product Image**



## Recommended Maximum Ratings<sup>1,2</sup>

Parameter	Value
Storage Temperature	-40°C to +85°C
Operating Temperature	-40°C to +85°C
DC Current	30mA
RF Power	250mW

## **Pin Configuration**

Function	Pin Number
Common Port	2
Low Pass Port	10
High Pass Port	4
Ground	1, 3, 5 - 9
Not connected	-

- 1. Exceeding any one or combination of these limits may cause permanent damage to this device.
- M/A-COM Technology Solutions does not recommend sustained operation near these survivability limits.

ADVANCED: Data Sheets contain information regarding a product M/A-COM Technology Solutions is considering for development. Performance is based on target specifications, simulated results, and/or prototype measurements. Commitment to develop is not guaranteed.

PRELIMINARY: Data Sheets contain information regarding a product M/A-COM Technology Solutions has under development. Performance is based on engineering tests. Specifications are

typical. Mechanical outline has been fixed. Engineering samples

Commitment to produce in volume is not gue

• India Tel: +91.80.43537383

• China Tel: +86.21.2407.1588

Visit www.macomtech.com for additional data sheets and product information.

<sup>\*</sup> Restrictions on Hazardous Substances, European Union Directive 2002/95/EC.

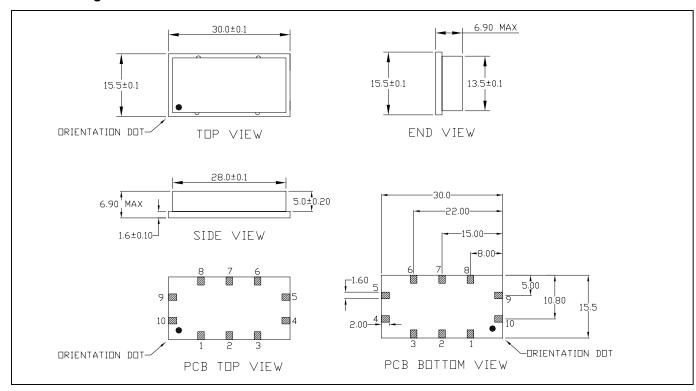
<sup>•</sup> North America Tel: 800.366.2266 • Europe Tel: +353.21.244.6400



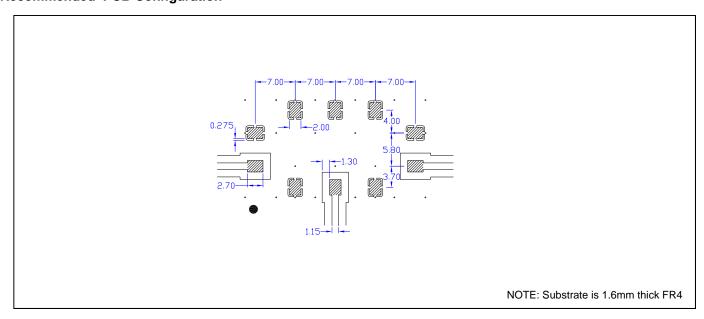
CATV Diplex Filter 5 - 864 / 1128 - 1525 MHz

Rev. V2

#### **Outline Drawing: SM-172**



#### **Recommended PCB Configuration**



Dimensions in mm. Tolerance:  $.x \pm 0.1, .xx \pm 0.05$  unless otherwise noted

typical. Mechanical outline has been fixed. Engineering samples

Commitment to produce in volume is not gue

- North America Tel: 800.366.2266 Europe Tel: +353.21.244.6400
- India Tel: +91.80.43537383
   China Tel: +86.21.2407.1588

  Visit www.macomtech.com for additional data sheets and product information.



**CATV Diplex Filter** 5 - 864 / 1128 - 1525 MHz

Rev. V2

## Electrical Specifications: $T_A = 25$ °C, $Z_0 = 75\Omega$

Parameter	Units	Min	Тур	Max
Common to Low				
Insertion Loss				
5 - 750 MHz	dB	-	0.5	1.0
750 -864 MHz	dB	-	1.0	1.5
Rejection				
977 - 1023 MHz	dB	30	35	-
1128 - 1525 MHz	dB	37	44	-
Common to High				
Insertion Loss				
1128 - 1525 MHz	dB	-	1.5	2.0
Rejection				
5 - 750 MHz	dB	40	44	-
750 - 864 MHz	dB	37	45	-
977 - 1023 MHz	dB	30	43	-
2300 - 2400 MHz	dB	30	34	-
2400 - 3000 MHz	dB	20	25	-
Common Port Return Loss				
5 - 864 MHz	dB	12	14	-
1128 - 1525 MHz	dB	12	18	-
Common Port Voltage Transient	V	-	-	200

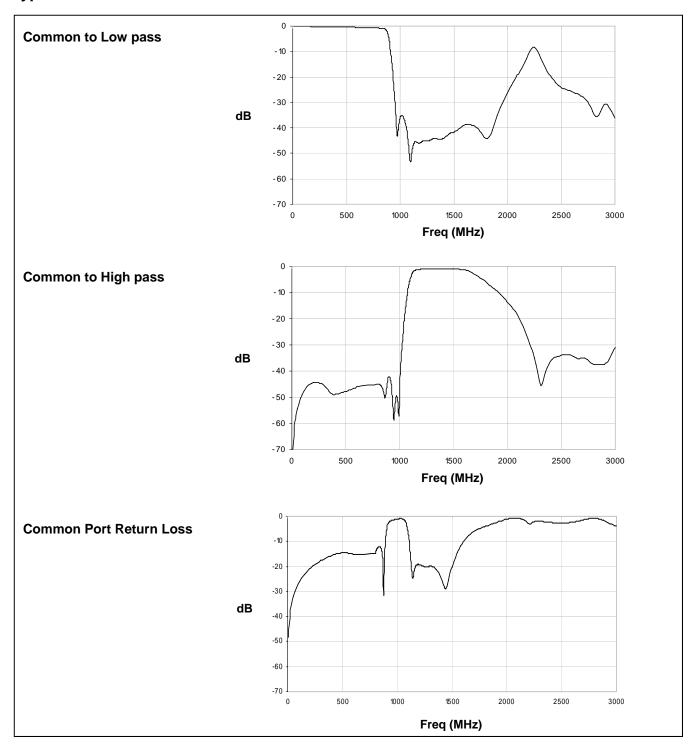
Commitment to produce in volume is not qual



CATV Diplex Filter 5 - 864 / 1128 - 1525 MHz

Rev. V2

### Typical Performance Curves at +25°C



typical. Mechanical outline has been fixed. Engineering samples

Commitment to produce in volume is not gu

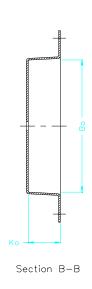
- North America Tel: 800.366.2266 Europe Tel: +353.21.244.6400
- India Tel: +91.80.43537383
- China Tel: +86.21.2407.1588

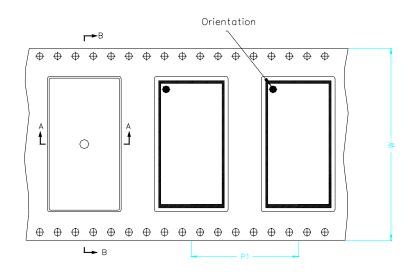


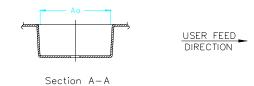
**CATV Diplex Filter** 5 - 864 / 1128 - 1525 MHz

Rev. V2

### **Tape Specification**







Item	Dimension	
Ao	15.80mm +/- 0.1mm	
Во	30.30mm +/- 0.1mm	
Ko	7.20mm +/- 0.1mm	
W	44.00mm +/- 0.3mm	
P1	24.00mm +/- 0.1mm	

### **Ordering Information**

Part Number	Package
MAFL-009217-CD0AC0	200 pcs Reel

typical. Mechanical outline has been fixed. Engineering samples

Commitment to produce in volume is not gue

• North America Tel: 800.366.2266 • Europe Tel: +353.21.244.6400

• India Tel: +91.80.43537383 • China Tel: +86.21.2407.1588 Visit www.macomtech.com for additional data sheets and product information.