# MASW-008801



# SPDT High Isolation CATV and Satellite Communications Switch, 5 – 3000 MHz

Rev. V1

#### **Features**

- 75 Ω Impedance
- Input Terminated
- Positive Voltage Control
- High Isolation: 50 dB at 2500 MHz
- 0.5 micron GaAs pHEMT Process
- Achieve 80 dB isolation at 216 MHz
- Lead-Free 3 mm 16-Lead PQFN Package
- 100% Matte Tin Plating over Copper
- Halogen-Free "Green" Mold Compound
- RoHS\* Compliant and 260°C Reflow Compatible

## **Description**

The MASW-008801 is a GaAs pHEMT MMIC single pole double throw (SPDT) switch in a lead-free 3 mm 16-lead PQFN package. The MASW-008801 is ideally suited for applications where low control voltage, high isolation, small size and low cost are required.

Typical applications are to replace mechanical relays in CATV and satellite systems. This part can be used in all 75  $\Omega$  systems operating up to 3 GHz.

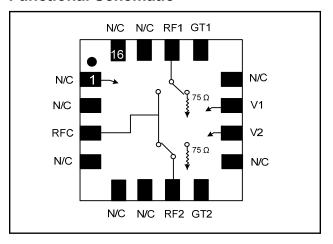
The MASW-008801 is fabricated using a 0.5 micron gate length GaAs pHEMT process. The process features full passivation for performance and reliability.

# Ordering Information 1,2

Part Number	Package
MASW-008801-TR3000	3000 piece reel
MASW-008801-001SMB	Sample Board

- 1. Reference Application Note M513 for reel size information.
- 2. All sample boards include 5 loose parts.

### **Functional Schematic**



# Pin Configuration<sup>3</sup>

Pin No.	Pin Name	Description	
1	N/C	No Connection	
2	N/C	No Connection	
3	RFC	RF Common Port	
4	N/C	No Connection	
5	N/C	No Connection	
6	N/C	No Connection	
7	RF2	RF Port 2	
8	GT2	RF Ground	
9	N/C	No Connection	
10	V2	Vcontrol 2	
11	V1	Vcontrol 1	
12	N/C	No Connection	
13	GT1	RF Ground	
14	RF1	RF Port 1	
15	N/C	No Connection	
16	N/C	No Connection	

The exposed pad centered on the package bottom must be connected to RF and DC ground.

ADVANCED: Data Sheets contain information regarding a product M/A-COM Technology Solutions is considering for development. Performance is based on target specifications, simulated results, and/or prototype measurements. Commitment to develop is not guaranteed.

PRELIMINARY: Data Sheets contain information regarding a product M/A-COM Technology.

PRELIMINARY: Data Sheets contain information regarding a product M/A-COM Technology Solutions has under development. Performance is based on engineering tests. Specifications are typical. Mechanical outline has been fixed. Engineering samples and/or test data may be available. Commitment to produce in volume is not guaranteed.

- North America Tel: 800.366.2266 / Fax: 978.366.2266
- Europe Tel: 44.1908.574.200 / Fax: 44.1908.574.300
- Asia/Pacific Tel: 81.44.844.8296 / Fax: 81.44.844.8298
   Visit www.macomtech.com for additional data sheets and product information.

M/A-COM Technology Solutions Inc. and its affiliates reserve the right to make changes to the plothers) of information continued herein without notice.

<sup>\*</sup> Restrictions on Hazardous Substances, European Union Directive 2002/95/EC.

# MASW-008801



# SPDT High Isolation CATV and Satellite Communications Switch, 5 – 3000 MHz

Rev. V1

# Electrical Specifications: $T_A = 25^{\circ}C$ , $Z_0 = 75 \Omega^4$ , $V_C = 0 V / 2.9 V$ , $P_{IN} = 5 dBm$

Parameter	Test Conditions		Min.	Тур.	Max.
Insertion Loss	216 MHz 550 MHz 810 MHz 1000 MHz 2200 MHz 2500 MHz 3000 MHz		— — — — —	0.6 0.65 0.7 0.75 0.85 0.9	
Isolation RFC-RF1,RF2	216 MHz 550 MHz 810 MHz 1000 MHz 2200 MHz 2500 MHz 3000 MHz		65 — 52 — 50	69 61 58 56 52 54 56	_ _ _ _ _
Isolation RF1-RF2	216 MHz 550 MHz 810 MHz 1000 MHz		80 — — 70	85 83 74 72	_ _ _
Return Loss (on-state)	5 - 1000 MHz 5 - 2500 MHz		_	14 12	_
Return Loss (off-state)	5 - 1000 MHz 5 - 2500 MHz		_	18 18	_
Input P1dB	1000 MHz			24	
IIP3	2 tone, 5 dBm/tone, 6MHz spacing, f1 & f2 = 988 & 994 MHz		_	47	_
IIP2	2 tone, 5 dBm/tone, 6MHz spacing, f1 & f2 = 988 & 994 MHz		_	90	_
CSO	132 channels, 18 dBmV/channel at the input		_	80	_
СТВ	132 channels, 18 dBmV/channel at the input		_	80	_
Trise, Tfall	10% to 90% RF, 90% to 10% RF		_	16	_
Ton, Toff	50% control to 90% RF, 50% control to 10% RF		_	8	
Transients	In Band		_	70	_
Control Current	V <sub>C</sub>   = 2.9 V		_	5	10

<sup>4.</sup> External 0.01 μF DC blocking capacitors are required on all RF In/Out and RF ground ports. See Application Schematic.

PRELIMINARY: Data Sheets contain information regarding a product M/A-COM Technology Solutions has under development. Performance is based on engineering tests. Specifications are typical. Mechanical outline has been fixed. Engineering samples and/or test data may be available. Commitment to produce in volume is not guaranteed.

<sup>•</sup> North America Tel: 800.366.2266 / Fax: 978.366.2266

<sup>•</sup> Europe Tel: 44.1908.574.200 / Fax: 44.1908.574.300

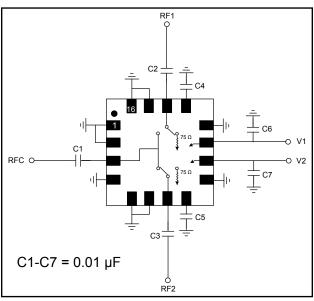
Asia/Pacific Tel: 81.44.844.8296 / Fax: 81.44.844.8298
 Visit www.macomtech.com for additional data sheets and product information.



# SPDT High Isolation CATV and Satellite Communications Switch, 5 – 3000 MHz

Rev. V1

## **Application Schematic**



## Truth Table <sup>7</sup>

V1	V2	RFC - RF1	RFC - RF2
1	0	On	Off
0	1	Off	On

7. 1 = +2.9 to +5 V, 0 = 0 + 0.2 V.

## **Handling Procedures**

Please observe the following precautions to avoid damage:

## **Static Sensitivity**

Gallium Arsenide Integrated Circuits are sensitive to electrostatic discharge (ESD) and can be damaged by static electricity. Proper ESD control techniques should be used when handling these devices.

# Absolute Maximum Ratings 5,6

Parameter	Absolute Maximum	
Input Power (5 - 3000 MHz, 2.9 V Control)	+32 dBm	
Operating Voltage	+8.5 volts	
Operating Temperature	-40°C to +85°C	
Storage Temperature	-65°C to +150°C	

- Exceeding any one or combination of these limits may cause permanent damage.
- Tyco Electronics does not recommend sustained operation near these survivability limits.

PRELIMINARY: Data Sheets contain information regarding a product M/A-COM Technology Solutions has under development. Performance is based on engineering tests. Specifications are typical. Mechanical outline has been fixed. Engineering samples and/or test data may be available. Commitment to produce in volume is not guaranteed.

• Europe Tel: 44.1908.574.200 / Fax: 44.1908.574.300

Asia/Pacific Tel: 81.44.844.8296 / Fax: 81.44.844.8298
 Visit www.macomtech.com for additional data sheets and product information.

# MASW-008801

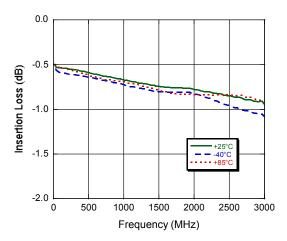


# SPDT High Isolation CATV and Satellite Communications Switch, 5 – 3000 MHz

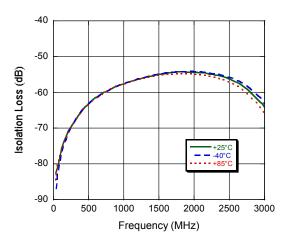
Rev. V1

## **Typical Performance Curves**

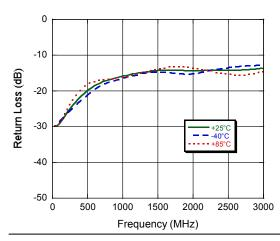
### Insertion Loss RFC - RF1



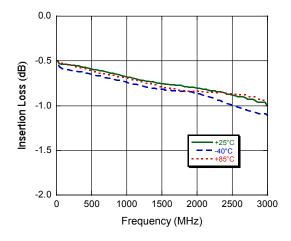
#### Isolation RFC - RF1



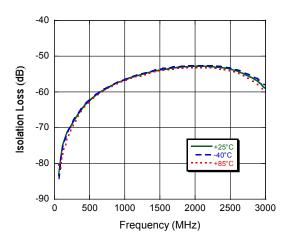
#### Return Loss On-state match



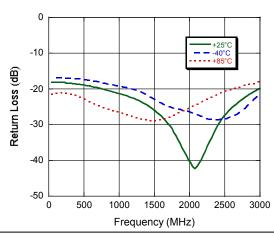
#### Insertion Loss RFC - RF2



### Isolation RFC - RF2



### Return Loss Off-state match



- ADVANCED: Data Sheets contain information regarding a product M/A-COM Technology Solutions is considering for development. Performance is based on target specifications, simulated results, and/or prototype measurements. Commitment to develop is not guaranteed.
- PRELIMINARY: Data Sheets contain information regarding a product M/A-COM Technology Solutions has under development. Performance is based on engineering tests. Specifications are typical. Mechanical outline has been fixed. Engineering samples and/or test data may be available. Commitment to produce in volume is not guaranteed.
- North America Tel: 800.366.2266 / Fax: 978.366.2266
- Europe Tel: 44.1908.574.200 / Fax: 44.1908.574.300
- Asia/Pacific Tel: 81.44.844.8296 / Fax: 81.44.844.8298
   Visit www.macomtech.com for additional data sheets and product information.

M/A-COM Technology Solutions Inc. and its affiliates reserve the right to make changes to the ploquotis) or information continued herein without notice.

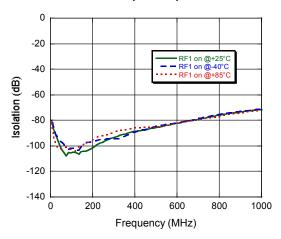


# SPDT High Isolation CATV and Satellite Communications Switch, 5 - 3000 MHz

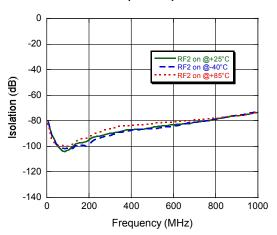
Rev. V1

## **Typical Performance Curves**

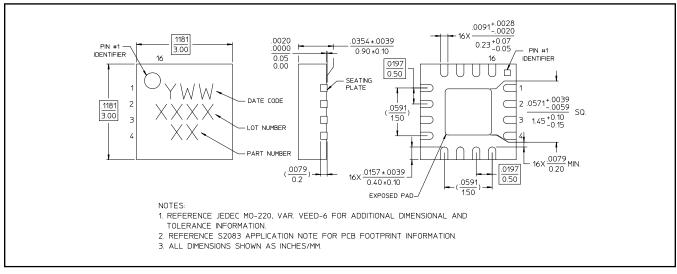
Isolation RF1 to RF2 (RF1 on)



#### Isolation RF1 to RF2 (RF2 on)



## Lead-Free 3 mm 16-Lead PQFN<sup>†</sup>



<sup>&</sup>lt;sup>†</sup> Reference Application Note M538 for lead-free solder reflow recommendations. Meets JEDEC moisture sensitivity level 1 requirements.

5

PRELIMINARY: Data Sheets contain information regarding a product M/A-COM Technology Solutions has under development. Performance is based on engineering tests. Specifications are typical. Mechanical outline has been fixed. Engineering samples and/or test data may be available. Commitment to produce in volume is not guaranteed.

- North America Tel: 800.366.2266 / Fax: 978.366.2266
- Europe Tel: 44.1908.574.200 / Fax: 44.1908.574.300
- Asia/Pacific Tel: 81.44.844.8296 / Fax: 81.44.844.8298 Visit www.macomtech.com for additional data sheets and product information.

M/A-COM Technology Solutions Inc. and its affiliates reserve the right to make information contained herein without notice.