

Microwave Power Silicon NPN Transistor 30W (peak), 960-1215MHz, 36V

Features

- Guaranteed performance @ 960-1215MHz, 36Vdc .
- Output power: 30W peak
- Minimum gain: 9.0dB min., 9.5dB typ.
- 100% tested for load mismatch at all phase angles with 10:1 VSWR
- Hermetically sealed, industry standard package
- Silicon nitride passivated
- Gold metallized, emitter ballasted for long life and resistance to metal migration
- Internal input matching for broadband operation

Description and Applications

Designed for 960–1215 MHz long or short pulse common base amplifier applications such as JTIDS and Mode-S transmitters.

Maximum Ratings

Rating	Symbol 3 1	Value	Unit
Collector–Emitter Voltage	V _{CES}	55	Vdc
Collector-Base Voltage (1)	V _{CBO}	55	Vdc
Emitter-Base Voltage	V _{EBO}	3.5	Vdc
Collector Current — Continuous (1)	I _C	3.0	Adc
Total Device Dissipation @ T _C = 25°C (1), (2) Derate above 25°C	PD	110 0.625	Watts mW/∘C
Storage Temperature Range	T _{stg}	- 65 to + 200	°C
Junction Temperature	TJ	200	°C

THERMAL CHARACTERISTICS

Characteristic	Symbol	Мах	Unit
Thermal Resistance, Junction to Case (3)		1.6	°C/W

NOTES:

1. Under pulse RF operating conditions.

2. These devices are designed for RF operation. The total device dissipation rating applies only when the devices are operated as pulsed RF amplifiers.

3. Thermal Resistance is determined under specified RF operating conditions by infrared measurement techniques. (Worst case θ_{JC} value measured @ 23% duty cycle)

1

- ADVANCED: Data Sheets contain information regarding a product M/A-COM Technology Solutions is considering for development. Performance is based on target specifications, simulated results, and/or prototype measurements. Commitment to develop is not guaranteed. PRELIMINARY: Data Sheets contain information regarding a product M/A-COM Technology Solutions has under development. Performance is based on engineering tests. Specifications are typical. Mechanical outline has been fixed. Engineering samples ailable. v be Commitment to produce in volume is not gua
- North America Tel: 800.366.2266 / Fax: 978.366.2266
- Europe Tel: 44.1908.574.200 / Fax: 44.1908.574.300

changes to the proc

- Asia/Pacific Tel: 81.44.844.8296 / Fax: 81.44.844.8298
- Visit www.macomtech.com for additional data sheets and product information. M/A-COM Technology Solutions incr and its iffiliates reserve the right to make one no site the products) our ormation contained herein without notice.





M/A-COM Products Released - Rev. 05.30.07

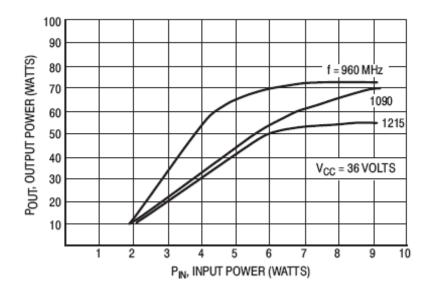
Microwave Power Silicon NPN Transistor 30W (peak), 960-1215MHz, 36V

Technology Solution

M/A-COM Products Released - Rev. 05.30.07

ELECTRICAL CHARACTERISTICS (T_C = 25°C unless otherwise noted.)

Characteristic	Symbol	Min	Тур	Max	Unit
OFF CHARACTERISTICS					
Collector-Emitter Breakdown Voltage (I _C = 25 mAdc, V _{BE} = 0)	V _{(BR)CES}	55	—	—	Vdc
Collector-Base Breakdown Voltage (I _C = 25 mAdc, I _E = 0)	V _{(BR)CBO}	55	_	—	Vdc
Emitter–Base Breakdown Voltage (I _E = 5.0 mAdc, I _C = 0)	V _{(BR)EBO}	3.5	_	_	Vdc
Collector Cutoff Current (V _{CB} = 36 Vdc, I _E = 0)	I _{CBO}	_	_	2.0	mAdc
ON CHARACTERISTICS					
DC Current Gain (I _C = 500 mAdc, V _{CE} = 5.0 Vdc)	h _{FE}	20	_	_	—
FUNCTIONAL TESTS (10 µs Pulses @ 50% duty cycle for 3.5 ms; overall duty cycle – 25%)					
Common–Base Amplifier Power Gain (V _{CC} = 36 Vdc, P _{out} = 30 W Peak, f = 960 MHz)	G _{PB}	9.0	9.5	_	dB
Collector Efficiency (V _{CC} = 36 Vdc, P _{out} = 30 W Peak, f = 960 MHz)	η	40	45	_	%
Load Mismatch (V _{CC} = 36 Vdc, P _{out} = 30 W Peak, f = 960 MHz, VSWR = 10:1 All Phase Angles)	Ψ	No Degradation in Output Power			



Output power versus input power

v be

ADVANCED: Data Sheets contain information regarding a product M/A-COM Technology Solutions is considering for development. Performance is based on target specifications, simulated results, and/or prototype measurements. Commitment to develop is not guaranteed. PRELIMINARY: Data Sheets contain information regarding a product M/A-COM Technology Solutions has under development. Performance is based on engineering tests. Specifications are typical. Mechanical outline has been fixed. Engineering samples Commitment to produce in volume is not guaranteed. vailable.

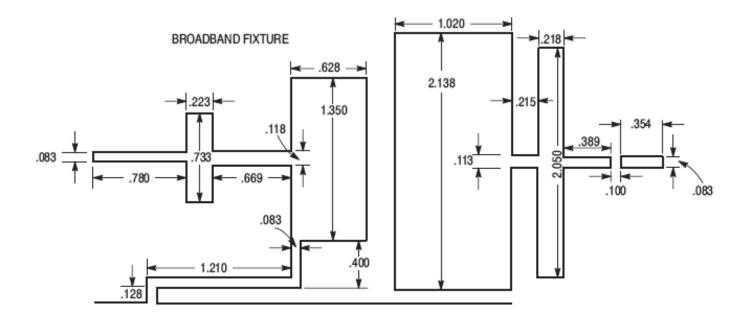
- North America Tel: 800.366.2266 / Fax: 978.366.2266
- Europe Tel: 44.1908.574.200 / Fax: 44.1908.574.300
- Asia/Pacific Tel: 81.44.844.8296 / Fax: 81.44.844.8298
- Visit www.macomtech.com for additional data sheets and product information. MA-COM Technol gy Solutions no and its difiliates reserve the right to make ching is to the products) or information contained herein without notice.

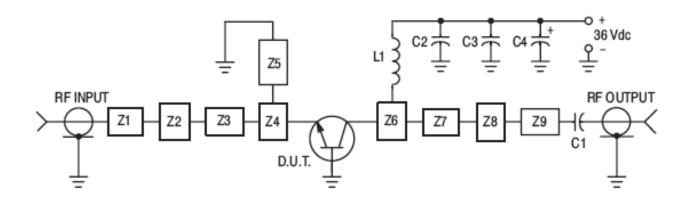
2



Microwave Power Silicon NPN Transistor 30W (peak), 960–1215MHz, 36V

M/A-COM Products Released - Rev. 05.30.07





- C1 75 pF 100 Mil Chip Capacitor C2 — 39 pF 100 Mil Chip Capacitor C3 — 0.1 μ F C4 — 1000 μ F, 50 Vdc, Electrolytic
- L1 3 Turns #18 AWG, 1/8" ID, 0.18 Long

 $\begin{array}{l} \text{Z1-Z9} & --\text{Microstrip, See Details} \\ \text{Board Material} & --\text{Teflon, Glass Laminate} \\ \text{Dielectric Thickness} = 0.030'' \\ \epsilon_r = 2.55, 2 \text{ Oz. Copper} \end{array}$

3

ADVANCED: Data Sheets contain information regarding a product M/A-COM Technology Solutions is considering for development. Performance is based on target specifications, simulated results, and/or prototype measurements. Commitment to develop is not guaranteed. PRELIMINARY: Data Sheets contain information regarding a product M/A-COM Technology Solutions has under development. Performance is based on engineering tests. Specifications are typical. Mechanical outline has been fixed. Engineering samples and/or test stormany be valiable. Commitment to produce in volume is not guaranteed.

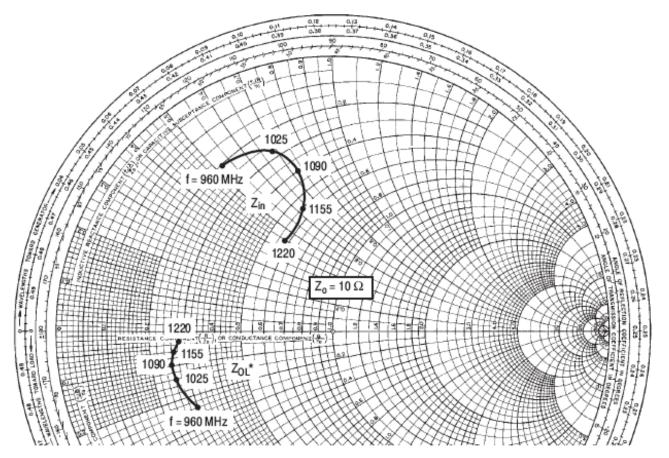
- North America Tel: 800.366.2266 / Fax: 978.366.2266
- Europe Tel: 44.1908.574.200 / Fax: 44.1908.574.300
- Asia/Pacific Tel: 81.44.844.8296 / Fax: 81.44.844.8298
 Visit www.macomtech.com for additional data sheets and product information.

M/A-COM Technol gy Solutions not and its affiliates reserve the right to make Cheng is to the productis) or information contained herein without notice.





M/A-COM Products Released - Rev. 05.30.07



Pout = 30 W Pk V_{CC} = 36 V

f MHz	Zin Ohms	Z _{OL} * Ohms
960	2.05 + j5.2	2.9 - j2.35
1025	2.67 + j6.34	2.55 - j1.3
1090	4.0 + j7.1	2.52 - j0.9
1155	5.5 + j6.2	2.6 - j0.6
1220	5.7 + j4.3	2.8 – j0.3

Z_{OL}* = Conjugate of the optimum load impedance into which the device operates at a given output power, voltage, and frequency.

Series equivalent input/output impedances

ADVANCED: Data Sheets contain information regarding a product M/A-COM Technology Solutions is considering for development. Performance is based on target specifications, simulated results, and/or prototype measurements. Commitment to develop is not guaranteed. **PRELIMINARY**: Data Sheets contain information regarding a product M/A-COM Technology Solutions has under development. Performance is based on engineering tests. Specifications are typical. Mechanical outline has been fixed. Engineering samples and/or test dote may be vailable. Commitment to produce in volume is not **quaranteed**. • North America Tel: 800.366.2266 / Fax: 978.366.2266

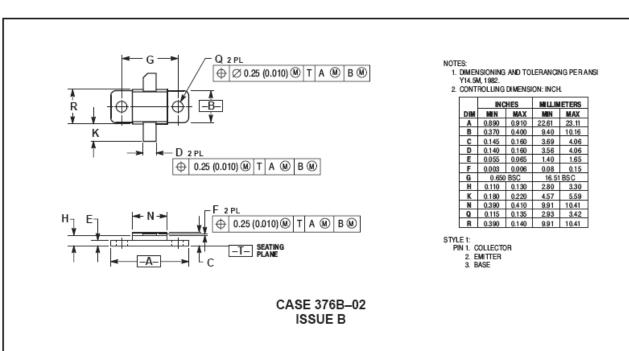
- Europe Tel: 44.1908.574.200 / Fax: 44.1908.574.300
- Asia/Pacific Tel: 81.44.844.8296 / Fax: 81.44.844.8298
- Visit www.macomtech.com for additional data sheets and product information.

MA-COM Technology Solutions for and its iffiliates reserve the right to make Cheng is to the products) our formation contained herein without notice.

Microwave Power Silicon NPN Transistor 30W (peak), 960-1215MHz, 36V



M/A-COM Products Released - Rev. 05.30.07



PACKAGE DIMENSIONS

ADVANCED: Data Sheets contain information regarding a product M/A-COM Technology Solutions is considering for development. Performance is based on target specifications, simulated results, and/or prototype measurements. Commitment to develop is not guaranteed. PRELIMINARY: Data Sheets contain information regarding a product M/A-COM Technology Solutions has under development. Performance is based on engineering tests. Specifications are typical. Mechanical outline has been fixed. Engineering samples Commitment to produce in volume is not guaranteed. vailable. MA-COM Technol gy Solutions no and its difiliates reserve the right to make ching is to the products) or information contained herein without notice. mav be

• North America Tel: 800.366.2266 / Fax: 978.366.2266

Asia/Pacific Tel: 81.44.844.8296 / Fax: 81.44.844.8298 Visit www.macomtech.com for additional data sheets and product information.

5

[•] Europe Tel: 44.1908.574.200 / Fax: 44.1908.574.300