

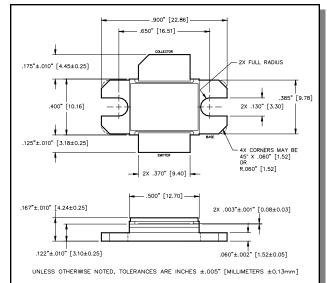
M/A-COM Products Released, 10 Aug 07

Radar Pulsed Power Transistor 160W, 2.856 GHz, 12µs Pulse, 10% Duty

Features

- NPN silicon microwave power transistors
- Common base configuration
- Broadband Class C operation
- High efficiency inter-digitized geometry
- Diffused emitter ballasting resistors
- Gold metallization system
- · Internal input and output impedance matching
- Hermetic metal/ceramic package
- RoHS compliant

Outline Drawing



Absolute Maximum Ratings at 25°C

Parameter	Symbol	Rating	Units
Collector-Emitter Voltage	V _{CES}	65	V
Emitter-Base Voltage	V _{EBO}	3.0	V
Collector Current (Peak)	Ι _C	15.0	А
Power Dissipation @ +25°C	P _{TOT}	700	W
Storage Temperature	T _{STG}	-65 to +200	°C
Junction Temperature	TJ	200	°C

Electrical Specifications: T_c = 25 ± 5°C (Room Ambient)

Parameter	Test Conditions	Frequency	Symbol	Min	Мах	Units
Collector-Emitter Breakdown Voltage	I _C = 40mA		BV _{CES}	65	-	V
Collector-Emitter Leakage Current	V _{CE} = 36V		I _{CES}	-	7.5	mA
Thermal Resistance	Vcc = 40V, Pout = 160W	F = 2.856 GHz	R _{TH(JC)}	-	0.25	°C/W
Output Power	Vcc = 40V, Pout = 160W	F = 2.856 GHz	P _{iN}	-	28.5	W
Power Gain	Vcc = 40V, Pout = 160W	F = 2.856 GHz	G _P	7.5	-	dB
Collector Efficiency	Vcc = 40V, Pout = 160W	F = 2.856 GHz	η _c	40	-	%
Input Return Loss	Vcc = 40V, Pout = 160W	F = 2.856 GHz	RL	-	-6	dB
Load Mismatch Tolerance	Vcc = 40V, Pout = 160W	F = 2.856 GHz	VSWR-T	-	3:1	-

ailable.

be

1

ADVANCED: Data Sheets contain information regarding a product M/A-COM Technology Solutions is considering for development. Performance is based on target specifications, simulated results, and/or prototype measurements. Commitment to develop is not guaranteed. **PRELIMINARY:** Data Sheets contain information regarding a product M/A-COM Technology Solutions has under development. Performance is based on engineering tests. Specifications are

typical. Mechanical outline has been fixed. Engineering samples

Commitment to produce in volume is not gua

- North America Tel: 800.366.2266 / Fax: 978.366.2266
- Europe Tel: 44.1908.574.200 / Fax: 44.1908.574.300
- Asia/Pacific Tel: 81.44.844.8296 / Fax: 81.44.844.8298
 Visit www.macomtech.com for additional data sheets and product information.

MA-COM Technol gy Solutions no and its diffiliates reserve the right to make Changes for the productics) of information contained herein without notice.



Radar Pulsed Power Transistor 160W, 2.856 GHz, 12µs Pulse, 10% Duty

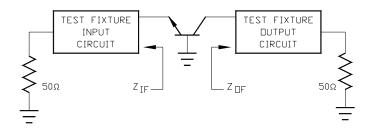
M/A-COM Products Released, 10 Aug 07

Typical RF Performance

Freq.	Pin	Pout	Gain	lc	Eff	RL	VSWR-T
(GHz)	(W)	(W)	(dB)	(A)	(%)	(dB)	(3:1)
2.856	18.6	160	9.36	8.28	48.3	-16.1	Р

RF Test Fixture Impedance

F (GHz)	Z _{IF} (Ω)	Z _{OF} (Ω)
2.856	4.4 - j4.9	4.6 - j1.6



ADVANCED: Data Sheets contain information regarding a product M/A-COM Technology Solutions • North America Tel: 800.366.2266 / Fax: 978.366.2266 is considering for development. Performance is based on target specifications, simulated results, and/or prototype measurements. Commitment to develop is not guaranteed. • Europe Tel: 44.1908.574.200 / Fax: 44.1908.574.300 Asia/Pacific Tel: 81.44.844.8296 / Fax: 81.44.844.8298 PRELIMINARY: Data Sheets contain information regarding a product M/A-COM Technology Visit www.macomtech.com for additional data sheets and product information. Solutions has under development. Performance is based on engineering tests. Specifications are typical. Mechanical outline has been fixed. Engineering samples Commitment to produce in volume is not guaranteed. vailable. be

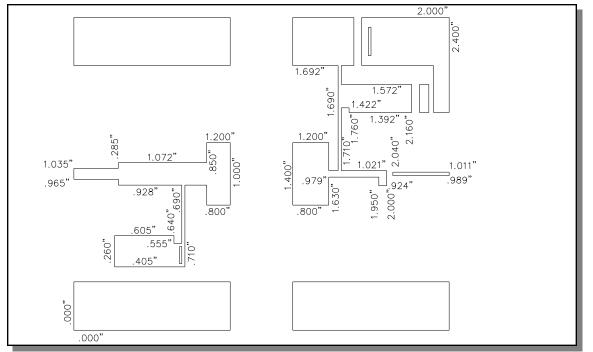
MA-COM Technol gy Solutions no and its difiliates reserve the right to make ching is to the products) or information contained herein without notice.



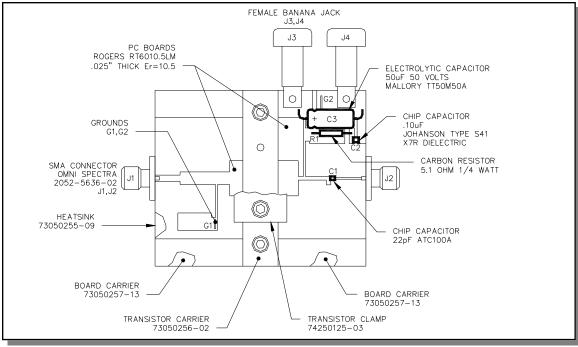
Radar Pulsed Power Transistor 160W, 2.856 GHz, 12µs Pulse, 10% Duty

M/A-COM Products Released, 10 Aug 07

Test Fixture Circuit Dimensions



Test Fixture Assembly



ailable.

v be

3

ADVANCED: Data Sheets contain information regarding a product M/A-COM Technology Solutions is considering for development. Performance is based on target specifications, simulated results, and/or prototype measurements. Commitment to develop is not guaranteed. PRELIMINARY: Data Sheets contain information regarding a product M/A-COM Technology Solutions has under development. Performance is based on engineering tests. Specifications are

typical. Mechanical outline has been fixed. Engineering samples Commitment to produce in volume is not guaranteed.

- North America Tel: 800.366.2266 / Fax: 978.366.2266
- Europe Tel: 44.1908.574.200 / Fax: 44.1908.574.300
- Asia/Pacific Tel: 81.44.844.8296 / Fax: 81.44.844.8298
 Visit www.macomtech.com for additional data sheets and product information.

MA-COM Technol gy Solutions for and its difiliates reserve the right to make ching is to the proclears) of information contained herein without notice.