

XFM-2501-4WH

1:4 SMT TRANSFORMER

RoHS Compliant and Pb-Free Product Package: S03

Features

- Frequency Range: 500MHz to 2500MHz
- Impedance Ratio: 1:4, Unbalanced to Balanced
- Low Cost and RoHS Compliant
- Industry Standard SMT package
- Available in Tape-and-Reel
- 50Ω Nominal Impedance

Product Description

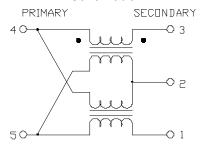
The XFM-2501-4WH transformer is designed for applications that require small, low cost, and highly reliable surface mount components. Applications may be found in broadband, wireless, and other communications systems. These units are built Lead-Free and RoHS Compliant. S-Parameters are available on request.

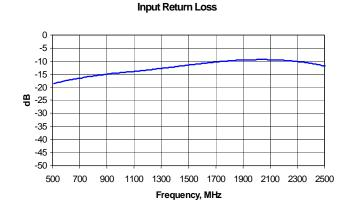


Specifications

Parameter	Specification			Unit
	Min.	Тур.	Max.	Offic
Frequency Range	500		2500	MHz
Insertion Loss <1dB	700		1200	MHz
Insertion Loss <2dB	600		1600	MHz
Insertion Loss <3dB	500		2500	MHz
Impedance Ratio	1:4			
Туре	Unbalanced to Balanced			

Schematic



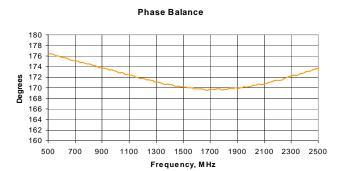




XFM-2501-4WH



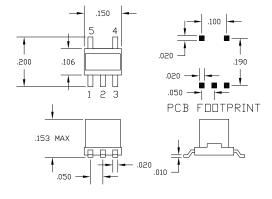
Frequency, MHz



Pin Out

Pin	Name		
1	Secondary		
2	Secondary CT		
3	Secondary DOT		
4	Primary DOT		
5	Primary		

Package Drawing - S03



Absolute Maximum Ratings

Parameter	Rating	Unit
RF Power	+33	dBm
Operating Temperature	-55 to +100	°C
Storage Temperature	-55 to +100	°C

Exceeding any one or a combination of the Absolute Maximum Rating conditions may cause permanent damage to the device. Extended application of Absolute Maximum Rating conditions to the device may reduce device reliability. Specified typical performance or functional operation of the device under Absolute Maximum Rating conditions is not implied.

RoHS status based on EUDirective 2002/95/EC (at time of this document revision).

The information in this publication is believed to be accurate and reliable. However, no responsibility is assumed by RF Micro Devices, Inc. ("RFMD") for its use, nor for any infringement of patents, or other rights of third parties, resulting from its use. No license is granted by implication or otherwise under any patent or patent rights of RFMD. RFMD reserves the right to change component circuitry, recommended application circuitry and specifications at any time without prior notice.