


Applications

- For GPS L5 Applications
- For high-ultimate rejection applications



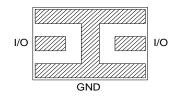
Product Features

- Usable bandwidth 30 MHz
- Low loss
- High selectivity
- Single-ended operation
- Ceramic chip-scale Package (CSP)
- Small Size
- Hermetic RoHS compliant, Pb-free

Pin Configuration

Pin # SE-Balanced	Description
I/O	Input/Output
GND	Ground

Functional Block Diagram



Overall width, length, and thickness are the only critical dimensions. All other dimensions are for reference only.

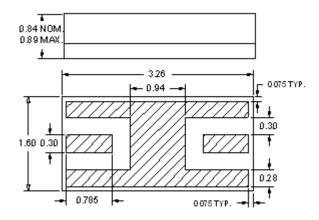
Dimensions shown are nominal in millimeters All tolerances are ± 0.13 mm except overall length and width ± 0.25 mm

Body: Sapphire Package: Alumina

Terminations: Au plating 0.5 - 2.5μm, over a 2.0 – 6.0 μm Ni plating

Ordering Information

Part No.	Description	
880364	packaged part	
880364 Eval Board	evaluation board	



Data Sheet: Rev A 12/2011 © 2011 TriQuint Semiconductor, Inc. Disclaimer: Subject to change without notice

Connecting the Digital World to the Global Network

- 1 of 6 -



Specifications

Electrical Specifications (1)

Specified Temperature Range: (2) -40 to +85 °C

Parameter (3)	Conditions	Min	Typical ⁽⁴⁾	Max	Units
Center Frequency		-	1176	-	MHz
Maximum Insertion Loss	@ 1176 MHz	-	2.5	3.0	dB
3dB Bandwidth	Reference loss at 1176 MHz	30	34	-	MHz
40dB Lower Frequency Edge		1116	1110	-	MHz
40dB Upper Frequency Edge		-	1220	1236	MHz
VSWR	@ 1176 MHz	-	1.8	2.25	-
Source Impedance (single-ended) (5)		-	50	-	Ω
Load Impedance (single-ended) (5)		-	50	-	Ω

Notes

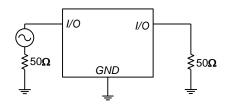
- 1. All specifications are based on the TriQuint schematic for the main reference design shown on page 3
- 2. In production, devices will be tested at room temperature to a guardbanded specification to ensure electrical compliance over temperature
- 3. Electrical margin has been built into the design to account for the variations due to temperature drift and manufacturing tolerances
- 4. Typical values are based on average measurements at room temperature
- 5. This is the optimum impedance in order to achieve the performance shown



Reference Design

Schematic



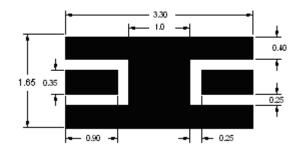


 $\begin{array}{c} 50~\Omega\\ \text{Single-ended}\\ \text{Input} \end{array}$

PC Board

Refer to **PCB Layout** for more information.

Mounting Configuration



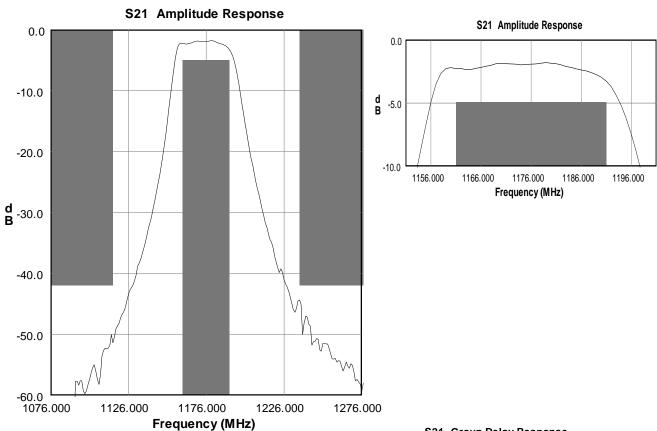
Notes:

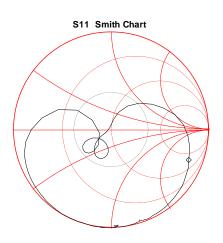
- 1. All dimensions are in millimeters.
- 2. This footprint represents a recommendation only.

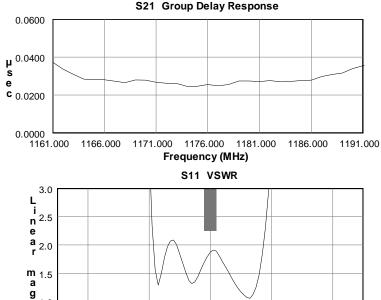
- 3 of 6 -



Typical Performance (at room temperature)







1176.000

Frequency (MHz)

Data Sheet: Rev A 12/2011 © 2011 TriQuint Semiconductor, Inc. Disclaimer: Subject to change without notice

1196.000

1216.000

Connecting the Digital World to the Global Network

- 4 of 6 -

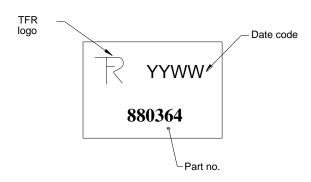
1136.000

1156.000



Mechanical Information

Marking



The date code consists of: YY = last digit of year, WW = 2 digit week

Tape and Reel Information

Tape and Reel available upon request EIA-481

Tinning available per J-STD-001

Absolute Maximum Ratings

Parameter	Rating
Operating Temperature	-40 to +85 °C
Storage Temperature	-55 to +100 °C
Maximum Input Power	+20 dBm

Operation of this device outside the parameter ranges given above may cause permanent damage.

- 5 of 6 -



Product Compliance Information

ESD Information



Caution! ESD-Sensitive Device

Value: Passes ≥ 4000 V min.
Test: Human Body Model (HBM)
Standard: JEDEC Standard JESD22-A114

Value: Passes $\geq 400 \text{ V min.}$ Test: Machine Model (MM)

Standard: JEDEC Standard JESD22-A115

Refer to **ESD Sensitivity** for data

Solderability

Compatible with the latest version of J-STD-020, lead free solder, 260°C

Refer to **Soldering Profile** for recommended guidelines.

This part is compliant with EU 2002/95/EC RoHS directive (Restrictions on the Use of Certain Hazardous Substances in Electrical and Electronic Equipment).

This product also has the following attributes:

- Halogen Free (Chlorine, Bromine)
- Antimony Free
- TBBP-A $(C_{15}H_{12}Br_4O_2)$ Free
- PFOS Free
- SVHC Free

Contact Information

For the latest specifications, additional product information, worldwide sales and distribution locations, and information about TriQuint:

Web: <u>www.triquint.com</u> Tel: +1.407.886.8860 Email: <u>info-sales@tgs.com</u> Fax: +1.407.886.7061

For technical questions and application information:

Email: info-defense@tqs.com

Important Notice

The information contained herein is believed to be reliable. TriQuint makes no warranties regarding the information contain herein. TriQuint assumes no responsibility or liability whatsoever for any of the information contained herein. TriQuint assumes no responsibility or liability whatsoever for the use of the information contained herein. The information contained herein is provided "AS IS, WHERE IS" and with all faults, and the entire risk associated with such information is entirely with the user. All information contained herein is subject to change without notice. Customers should obtain and verify the latest relevant information before placing orders for TriQuint products. The information contained herein or any use of such information does not grant, explicitly or implicitly, to any party any patent rights, licenses, or any other intellectual property rights, whether with regard to such information itself or anything described by such information.

TriQuint products are not warranted or authorized for use as critical components in medical, life-saving, or life-sustaining applications, or other applications where a failure would reasonably be expected to cause severe personal injury or death.

- 6 of 6 -

© 2011 TriQuint Semiconductor, Inc.

Data Sheet: Rev A 12/2011

Disclaimer: Subject to change without notice

Connecting the Digital World to the Global Network